Specification For LED Panel light

PRODUCT NAME: LED Panel light

PART NO: White (Super series)









** Table Of Content **

1.Features2	2
2.Applications2	2
3.Electrical/Optical Characteristics/specification3-	-6
4.Photo	. 6
5.Installation Instruction	7
6.Maintenance8	}
7.Notes9)

Features

- ★ Using Hi-quality, Hi-brightness LED as lighting source, high efficiency and energy-saving, free from glare and flicker, and has average luminous surface.
- ★ Aluminum heat-sink base and No Glare
- ★ Long-lifespan on average over 50 thousand hours is more than 10 times of traditional lamps.
- ★ Adopting lampshade materials with more than 90% light transmittance, and aluminum aluminum alloy of high thermal conduction as lamp shell.
- ★ Wide range of input voltage: AC200-240V.
- ★ New high efficiency constant current driver.
- ★ Instant start, no flickering, no humming.
- ★ Special circuit design, four sides into the light, resorted to light more efficiently and evenly.
- ★ No electrical wave, conforming to CE.
- ★ Green environmental protection, lead-free material, conforming to ROHS.
- No RF interference.
- ★ Decrease the maintenance fee, can be used for a long time without changing for new one.

Applications:

- **★** Hotels
- ★ Factories&Offices
- ★ Commercial Purposes
- ★ Residential/Institution Buildings
- ★ Schools, Colleges&Universities
- ★ Hospitals
- **★** Othe Lighting

Electrical/Optical Characteristics/Specifications

MODEL:SRPL30X30-18W

Input Voltage	Max.Current	Operating Voltage	Constant Curr	ent	t Power Consumption		Power Factor	
AC200-240V	0.12A	DC36V	0.42A		18W		≥0.9	
LED Type	LED Q'ty	CRI	ССТ	280	00-3200K	4000-450	00K 5000-5500K	
ссь туре	LLD Q ty	CKI	Luminous efficiency		70LM/W	75LM/W	/ 80LM/W	
SMD4014	84PCS	≥80Ra	Luminous flux		1260LM	1350LN	1440LM	
310104014	04FC3	≥ouRa	Beam Angle			120°		
Life Time	Certifications	IP Code	Luminaires Cla	ass	product dimension		N.W	
50.000Hours	CE,RoHS	IP41	ClassIII		295*295*9MM		1.05Kg	
Operating Temperature	Storage Temperature	Humidity Operating	Humidity Stora	age	Packing dimension		G.W	
-20°Cto+50°C	-30°Cto+60°C	10-80%RH	10-90%RF	390*350*50MM		D*50MM	2.3Kg	
Outer carton package	10*1layer=10P0	CS/carton,K=K co	rrugated pape	er, L	410*W29)0*H365เ	mm,GW:12.0KG	

MODEL:SRPL30X60-24W

Input Voltage	Max.Current	Operating Voltage	Constant Curre	ent	Power Consumption		Power Factor			
AC200-240V	0.15A	DC36V	0.56A		24W		24W		≥0.9	
LED Type	LED Q'ty	CRI	ССТ	2800-3200K		4000-450	00K 5000-550	00K		
LLD Type	LLD Q ty	CKI	Luminous efficiency		70LM/W	75LM/W	80LM/W	V		
CMD4044	132PCS	≥80Ra	Luminous flux		1680LM	1800LM	1920LM	Л		
SMD4014	132PC3	≥ouRa	Beam Angle			120°				
Life Time	Certifications	IP Code	Luminaires Cla	ass	product d	imension	N.W			
50.000Hours	CE,RoHS	IP41	ClassIII		295*595*9MM		1.8Kg			
Operating Temperature	Storage Temperature	Humidity Operating	Humidity Stora	age	Packing dimension		on G.W			
-20°Cto+50°C	-30°Cto+60°C	10-80%RH	10-90%RF	H 695*345*55MM		4.0Kg				
Outer carton package	6*1layer=6PCS	/carton,K=K corru	gated paper,	L710	0*W180*	:H375mm	n,GW:13.0KG	ì		

MODEL:SRPL60X60-40W

Input Voltage	Max.Current	Operating Voltage	Constant Curre	ent	Power Consumption		Power Factor		
AC200-240V	0.25A	DC36V	0.90A		40W		40W ≥		≥0.9
LED Type	LED Q'ty	CRI	ССТ	280	00-3200K	00K 4000-450		5000-5500K	
LLD Type	LLD Q ty	CRI	Luminous efficiency		70LM/W	75LM/W		80LM/W	
SMD4014	180PCS	≥80Ra	Luminous flux		2800LM 3000LM			3200LM	
SIVID4014	100PCS	≥ouRa	Beam Angle			120°			
Life Time	Certifications	IP Code	Luminaires Cla	ass	product dimension		N.W		
50.000Hours	CE,RoHS	IP41	ClassIII		595*595*9MM		*9MM 3.0Kg		
Operating Temperature	Storage Temperature	Humidity Operating	Humidity Stora	age	Packing dimension		Packing dimension		G.W
-20°Cto+50°C	-30°Cto+60°C	10-80%RH	10-90%RF	Н	695*655*55MM		6.6Kg		
Outer carton package	6*1layer=6PCS	/carton,K=K corru	gated paper,	L67	0*W180*	:H695mm	n,GW	/:21.0KG	

MODEL:SRPL30X120-40W

Input Voltage	Max.Current	Operating Voltage	Constant Curr	ent	Power Consumption		Power Factor		
AC200-240V	0.25A	DC36V	0.90A		40W		≥0.9		
LED Type	1 ED 016	CDI	ССТ	280	00-3200K	4000-450	00K	5000-5500K	
ьер туре	LED Q'ty	CRI	Luminous efficiency		70LM/W	75LM/W		80LM/W	
SMD4014	180PCS	≥80Ra	Luminous flux		2800LM	3000LM	1	3200LM	
SWID4014	100PCS	≥ouRa	Beam Angle			120°			
Life Time	Certifications	IP Code	Luminaires Cla	ass	product dimension		N.W		
50.000Hours	CE,RoHS	IP41	ClassIII		1195*295*11.3MM		95*11.3MM 3.2Kg		
Operating Temperature	Storage Temperature	Humidity Operating	Humidity Stora	age	Packing dimension		Packing dimension		
-20°Cto+50°C	-30°Cto+60°C	10-80%RH	10-90%RF	H 1295*355*55MM		5*55MM		7.0Kg	
Outer carton package	6*1layer=6PCS	/carton,K=K corru	gated paper,	L13	10*W180)*H355m	m,G\	N:22.0KG	

Electrical/Optical Characteristics/Specifications

MODEL:SRPL62X62-45W

Input Voltage	Max.Current	Operating Voltage	Constant Curre	ent	Power Consumption		Power Factor		
AC200-240V	0.28A	DC36V	1.05A		45W		≥0.9		
LED Type	LED Q'ty	CRI	ССТ	2800-3200K		CCT 2800		4000-450	00K 5000-5500K
LLD Type	LLD & ty	CKI	Luminous efficiency		70LM/W	75LM/W	/ 80LM/W		
SMD4014	216PCS	≥80Ra	Luminous flux		3150LM 3375LI		3600LM		
SIVID4014	210003	≥00Ra	Beam Angle		120°		<u> </u>		
Life Time	Certifications	IP Code	Luminaires Cla	ass	product dimension		N.W		
50.000Hours	CE,RoHS	IP41	ClassIII		620*620*11.3MM		.3MM 3.5Kg		
Operating Temperature	Storage Temperature	Humidity Operating	Humidity Store	age	Packing dimension		G.W		
-20°Cto+50°C	-30°Cto+60°C	10-80%RH	10-90%RF	720*680*55MM		7.5Kg			
Outer carton package	6*1layer=6PCS	/carton,K=K corru	gated paper,	L69	5*W180*	H725mm	n,GW:23.5KG		








9.0/0.35"

Photo


11.3/0.45"

Installation Instruction

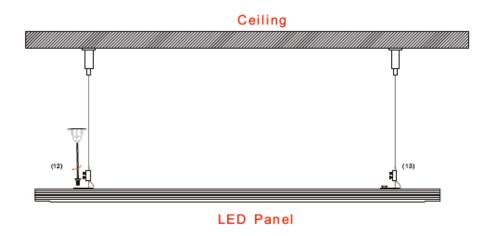
1.In-built



2.Mounting



3. Suspending



Installation:

- 1. This product should be installed by trained electricians.
- 2. Check integrality of the products when unpack the packing.
- 3. The distance between the light and any flammable materials must not less than 0.2m. The distance between the upper part of the installed light and the ceiling must not be less than 2cm. The light must not be installed into ceilings or walls that contain heat-insulating material. The main cable must not connect with the low voltage cable or the surface-mounted lights.
- 4. Guide the lights' connecting cables through the drilled-out hole, and fix the suface-mounted lights with the pre-fitted clips. Make sure that these are securely connected to the base material.
- 5. when laying the cables, make sure that the cables and plugs are not subjected to any tensile or twisting forces. Fit the cable tension relieving mechanisms to the connection points of the surface-mounted lights.

 Do not kink cables. Output cables should be laid separately and at a distance from other cables.
- 6. After installation, connect the transformer to the mains supply.
- 7.Proceed by connecting the wiring cables to the luminaries. Usually, the brown wire is the live wire, connect it with the terminal marked "L". The blue wire is Naughty wire, connect it with the terminal marked "N".
- 8. Use only the LED drover included, and do not connect the surface-mounted lights to other loads.
- 9.Do not remove the name plate of the power suply and driver of the light.

Maintenance:

- 1. Prior to cleaning the light, make sure it has been disconnected form the power supply.
- 2.Use a dry or slightly moistened cloth for cleaning.
- 3. Never use any chemicals or abrasives for cleaning.

Notes:

- 1. Please always use the light out of its package.
- 2.Before starting use of the light, please check if the light was damaged during transportation. If any damage shown, please DO not install or use it.
- 3. Any maintenance should be performed by trained professionals only.
- 4. Keep packaging material away from the reach of children and pets. Risk of suffocation!
- 5. Caution. The packaging contains small parts that may be swallowed by children.
- 6Never leave children unattended in the vicinity of the lights and do not allow them to play with electrical devices.
- 7. Try to avoid looking directly in the LED beam-especially for extended periods of time. Do not shine the LED light in another person's eyes.
- 8. Never cover the lights by other objects.
- 9. Never allow the light to come into contact with open flames or external heat sources.
- 10. The products need to re-repair inspection or special treatment of retirement after service time
- 11.Non-professioonals are not allowed to disassemble and maintain the products. We have the right not to provide after-slae service if unauthorized disassembly and maintenance happens to the products.